

PRODUCT DATA SHEET - NAS/NASS/NASM


Section 1. PRODUCT DESCRIPTION

BLIND RIVET - NAS/NASS/NASM

Blind rivets comprise aluminium collar sleeve and mushroom head steel pin guided through the sleeve. To make a connection, holes in steel members to be fixed are drilled and the rivet is inserted and riveting machine is applied. By tightening the pin in the sleeve, as a result of compressive force, a collar is formed on the end of the rivet sleeve. The protruding portion of steel pin of the rivet is automatically sheared.

Use:

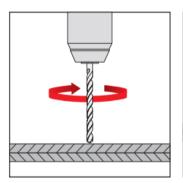
- for fixing steel sheets
- for fixing thin-walled steel elements
- for fixing steel sheets or thin-walled elements to a steel substrate

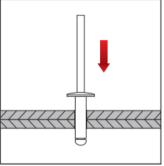


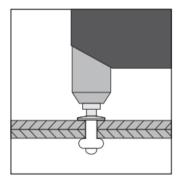
Blind rivets hold National Technical Assessment: ITB-KOT-2021/1954 edition 1

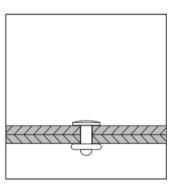
Section 2. METHOD OF INSTALLATION

- 1. Original blind rivets delivered by the manufacturer can be used only
- 2. Riveting machines with extensions suitable for core diameters should be used
- Before installation identify the substrate, its thickness and environmental conditions (expressed as corrosivity categories), and then select 3. rivet which meets the above criteria
- Correctly select the length of rivet to match a sum of thickness values of the members to be fixed 4.
- Drill a hole in steel member to be fixed so the diameter of the drilled hole matches diameter recommended for a given rivet 5.
- Then apply compressive force to the pin of the rivet 6.
- Under the compressive force a collar is formed on the end of the aluminium sleeve of the rivet and the protruding steel pin is automatically sheared, and in result a long-lasting connection is ensured

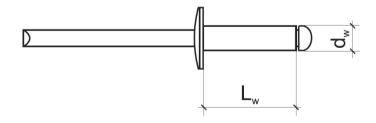








Section 3. TECHNICAL DATA



KLIMAS Sp. z o.o. ul. W. Witosa 135/137 Kuźnica Kiedrzyńska 42-233 Mykanów tel. +48 34 377 71 00, fax. +48 34 328 01 73 Hotline: 801 477 477, www.wkret-met.com



PRODUCT DATA SHEET - NAS/NASS/NASM

TECHNICAL PARAMETERS						
Parameter	Unit	Value				
Rivet diameter	d _w [mm]	3,2/4,0/4,8				
Rivet material	-	steel, aluminium				
Protective coating	-	galvanized zinc coating ≥ 6 μm				
Substrate material	-	steel				
National Technical Assessment	-	ITB-KOT-2021/1954 edition 1				

INSTALLATION PARAMETERS						
Parameter	Unit	Value				
Rivet diameter	d _w [mm]	3,2/4,0/4,8				
Diameter of hole in the substrate	d ₀ [mm]	3,3/4,1/4,9				
Min. depth of hole in the substrate	h₀ [mm]	-				
Anchorage depth	h _{eff} [mm]	push- through				
Min. substrate thickness	h _{min} [mm]	1,0				
Min. spacing	s _{min} [mm]	50				
Min. distance from edge	c _{min} [mm]	25				

RESISTANCE							
Characteristic resistance							
Rivet type	Sheet thickness [mm]	Tensile [kN] Shearing [kN]					
NAS/NASS/NASM-3,2	1+2	0,87	0,96				
NAS/NASS/NASM-4,0	1+4	1,21	1,70				
NAS/NASS/NASM-4,8	1+5	1,65	1,78				

SELECTION TABLE							
Product code	Rivet dimensions	Max. usable length	Bulk packaging (NAS)	Medium-sized packaging (NASS)	Small-sized packaging (NASM)		
	d _w x L _w [mm]	t _{fix} [mm]	[kg]	[pcs]	[pcs]		
NAS/NASS/NASM-32006	3,2 x 6	1-3	5	1000	50		
NAS/NASS/NASM-32008	3,2 x 8	3-5	5	1000	50		
NAS/NASS/NASM-32010	3,2 x 10	5-7	5	1000	50		
NAS/NASS/NASM-32012	3,2 x 12	7-9	5	1000	50		
NAS/NASS/NASM-32014	3,2 x 14	9-11	5	1000	50		
NAS/NASS/NASM-32016	3,2 x 16	11-13	5	1000	50		
NAS/NASS/NASM-40006	4,0 x 6	1-2,5	5	1000	50		
NAS/NASS/NASM-40008	4,0 x 8	3-4,5	5	1000	50		
NAS/NASS/NASM-40010	4,0 x 10	5-6,5	5	1000	50		
NAS/NASS/NASM-40012	4,0 x 12	7-8,5	5	500	50		
NAS/NASS/NASM-40014	4,0 x 14	8-10,5	5	500	50		
NAS/NASS/NASM-40016	4,0 x 16	10-12,5	5	500	50		
NAS/NASS/NASM-40018	4,0 x 18	12-14,5	5	500	50		
NAS/NASS/NASM-40020	4,0 x 20	14-16,5	5	500	50		
NAS/NASS/NASM-40022	4,0 x 22	16-18,5	5	500	50		
NAS/NASS/NASM-40024	4,0 x 24	18-20,5	5	500	50		
NAS/NASS/NASM-48008	4,8 x 8	2-4	5	500	50		
NAS/NASS/NASM-48010	4,8 x 10	4-6	5	500	50		
NAS/NASS/NASM-48012	4,8 x 12	6-8	5	500	50		
NAS/NASS/NASM-48014	4,8 x 14	8-10	5	500	50		
NAS/NASS/NASM-48016	4,8 x 16	10-12	5	500	50		
NAS/NASS/NASM-48018	4,8 x 18	12-14	5	500	50		
NAS/NASS/NASM-48020	4,8 x 20	14-16	5	500	50		
NAS/NASS/NASM-48022	4,8 x 22	16-18	5	500	50		
NAS/NASS/NASM-48024	4,8 x 24	18-20	5	500	50		
NAS/NASS/NASM-48030	4,8 x 30	24-26	5	250	50		

Section 4. REMARKS

- 1. All previous versions of this Product Data Sheet shall cease to be valid
- 2. Data given in this Product Data Sheet is in accordance with current knowledge and published in good faith. KLIMAS Sp. z o.o. is not responsible for correctness and quality of the fixing if recommendations regarding method of use and installation are not followed.