# KLIMAS Sp. z o.o. ul. W. Witosa 135/137 Kuźnica Kiedrzyńska 42-233 Mykanów

tel. +48 34 377 71 00, fax. +48 34 328 01 73 Hotline: 801 477 477, www.wkret-met.com



#### PRODUCT DATA SHEET - WF-6,3

#### Section 1. PRODUCT DESCRIPTION

# SELF-DRILLING SCREW WITH EPDM WASHER FOR FIXING STEEL SHEETS IN STEEL **CONSTRUCTION - WF-6.3**

Self-drilling screw WF-6,3 is made of heat-treated carbon steel in galvanized zinc coating 12 µm (WF/WFOC) or SQ Ceramic coating (WF-D). Screw has SW hex head, pin threaded for use in steel, self-drilling tip and EPDM washer. Self-drilling screw heads can be painted according to RAL palette providing coating which is resistant to mechanical damages and UV radiation and ensures permanent colour adjusted to roof covering.

#### Use:

- fixing steel sheets in steel constructions
- for mounting profiled sheets to steel structures









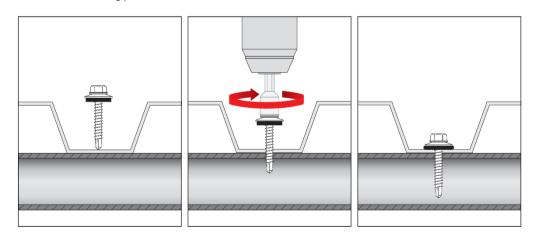




Self-drilling screws hold European Technical Assessment: ETA-16/0443

#### Section 2. METHOD OF INSTALLATION

- Original self-drilling screws delivered by the manufacturer can be used only
- Before installation identify the substrate, its thickness and environmental conditions (expressed as corrosivity categories), and then select screws which meet the above criteria
- 3. Correctly select screw type, its length, drilling capacity depending on sum of thickness values of members being fixed
- Drilling capacity for each screw is given in corresponding Product Data Sheet and European Technical Assessment and stands for the sum of thickness values of members being fixed
- Make sure to set optimum rotary speed when screwing (max. 1800 rpm), as too high rotary speed may cause burning of drilling bits and make it impossible to fasten the screw
- At all times screws should be installed perpendicularly to the substrate surface 6.
- Make sure to press the washer correctly, as when the washer is pressed either too strongly or too weakly, lack of tightness is likely, which may result in corrosion in the fixing point



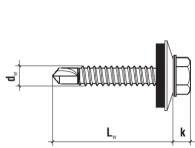


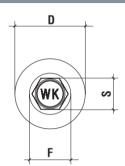
## tel. +48 34 377 71 00, fax. +48 34 328 01 73 Hotline: 801 477 477, www.wkret-met.com



# PRODUCT DATA SHEET - WF-6,3

## Section 3. TECHNICAL DATA





TECHNICAL PARAMETERS						
Parameter	Unit	Value				
Screw diameter	d <sub>w</sub> [mm]	6,3				
Drilling capacity	Σt <sub>i</sub> [mm]	≤7				
Wrench size	S [mm]	SW-10				
Head height	k [mm]	5,4				
Head diameter	F [mm]	12,5				
Tip length	[mm]	11,0				
Screw material	-	carbon steel				
Correcion protection	WFOC/WF	galvanized zinc coating 12 μm				
Corrosion protection	WF-D	SQ Ceramic coating				
EPDM washer	WFOC/WF	steel Z19				
D [mm]	WF-D	aluminium A19				
Coating to RAL palette	-	min. 60 μm				
Substrate material	-	steel ≥ S280GD				
European Technical Assessment	-	ETA-16/0443				

INSTALLATION PARAMETERS					
Parameter	Unit	Value			
Screw diameter	d <sub>w</sub> [mm]	6,3			
Diameter of hole in the substrate	d₀ [mm]	-			
Min. depth of hole in the substrate	h <sub>0</sub> [mm]	-			
Anchorage depth	h <sub>eff</sub> [mm]	push-through			
Min. substrate thickness	h <sub>min</sub> [mm]	3,0			
Min. spacing	s <sub>min</sub> [mm]	50			
Min. distance from edge	c <sub>min</sub> [mm]	25			

RESISTANCE						
Characteristic pull-out / shear strength [kN]						
Substrate thickness [mm]	Steel sheet thickness [mm]					
	0,50	0,63	0,75	0,88	1,00	1,25 ÷ 2,00
3,00 ÷ 5,00	3,93/1,75	4,69/2,48	6,87/3,04	7,23/3,59	7,23/3,62	7,23/4,57

<sup>\*</sup>Partial safety factor of 1.33 recommended

SELECTION TABLE								
WFOC (galvanized zinc	WF* (galvanized zinc coating	WF-D* (SQ Ceramic coating)	WF-D-RAL* (SQ Ceramic coating + RAL)	Screw dimensions	Max. usable length	Number of pieces in a box		
coating ZN)	ZN + RAL)			d <sub>w</sub> x L <sub>w</sub> [mm]	t <sub>fix</sub> [mm]	[pcs]		
WFOC-63019-Z19	WF-63019-Z19-RAL	WF-D-63019-A19	WF-D-63019-A19-RAL	6,3 x 19	1	200		
WFOC-63025-Z19	WF-63025-Z19-RAL	WF-D-63025-A19	WF-D-63025-A19-RAL	6,3 x 25	7	200		
WFOC-63032-Z19	WF-63032-Z19-RAL	WF-D-63032-A19	WF-D-63032-A19-RAL	6,3 x 32	14	200		
WFOC-63038-Z19	WF-63038-Z19-RAL	WF-D-63038-A19	WF-D-63038-A19-RAL	6,3 x 38	20	200		

<sup>\*</sup>Screw on request and to order

## Section 4. REMARKS

- All previous versions of this Product Data Sheet shall cease to be valid
- Data given in this Product Data Sheet is in accordance with current knowledge and published in good faith. KLIMAS Sp. z o.o. is not responsible for correctness and quality of the fixing if recommendations regarding method of use and installation are not followed.